

Brush Cutter

Model: TBC-500

Part # 10992 11-20-98

TBC-500 OPTIONS AND ACCESSORIES

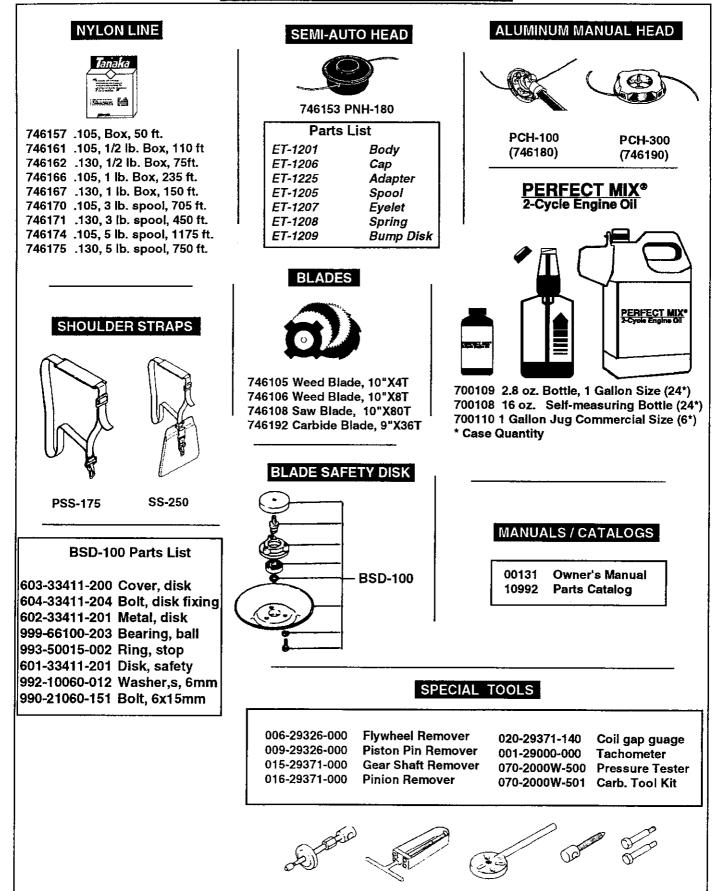
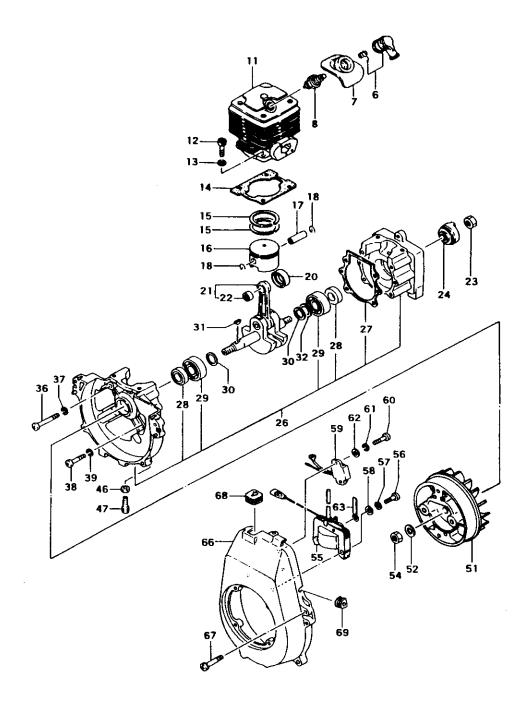


FIG.1 ENGINE



TBC-500 PARTS LISTING

REF.	PART NO.	PART DESCRIPTION		C		SERIAL NO	REMARKS
6	157-11666-900	CAP,SPARK PLUG ASS'Y	1	۲	C		
	255-04200-200	COVER,SPARK PLUG,RUBBER	1		c		
8	018-02233-200	PLUG,SPARK			D		
11	002-04220-200	CYLINDER			D		
12	990-11050-181						
		SCREW,5X18	4		B		
13	992-10050-062	WASHER,S,5	4		D		
1.4	017 04000 01						
14 15	017-04220-21	GASKET,CYLINDER					
	041-04090-210	RING,PISTON	2		C		
16	031-04090-201	PISTON			D		
17	037-04090-200	PIN,PISTON	1		D		
18	039-01000-200	CIRCLIP, PISTON PIN	2		D		
20	036-04090-20	COLLAR, PISTON PIN	2				
	046-04220-80	CRANKSHAFT	1		D		
	999-62101-480	BEARING, NEEDLE	1		D		
23	991-11100-013		1		C		
		PULLEY,STARTER	1		С		
	072-04220-900	CRANKCASE,ASS'Y	1		D		Includes bearings, seals & gasket
27	090-04200-210	GASKET,CRANKCASE	1		D		
		SEAL,OIL,#VE15X25X7	2		Α		
	999-61620-200	BEARING,BALL,#6202	2		в		
		WASHER,CRANKSHAFT 15X22	2		D		
		KEY,WOODRUFF,3X13X5	1		D		
		SHIM,15.2X20X.05	1		D		
32	071-02007-210	SHIM,15.2X20X.10	1		D		Shims are "as needed" to obtain
							correct c/s side clearance.
		SHIM,15.2X20X.15	1		D		
32	071-11600-230	SHIM,16X21X.20	1		D		
32	071-11600-240	SHIM,16X21X.30	1		D		
36	990-11060-451	SCREW,6X45	2		D		
20	992-10060-012	WASHER,S,6	3		Α		
38	990-11060-301	SCREW,6X30	2		D		
39	992-10060-012	WASHER,S,6	2		А		
46	991-01060-013	NUT,6	1		в		
47	894-01401-201	RECEIVER,OUTER	1		в		
51	155-20520-80	ROTOR, MAGNETO	1		D		
52	992-00100-011	WASHER,10	1		D		
54	991-11100-011	NUT,10	1		С		
55	167-20505-80	COIL, IGNITION	1		c		
56	990-11050-181	SCREW,5X18	3		в		

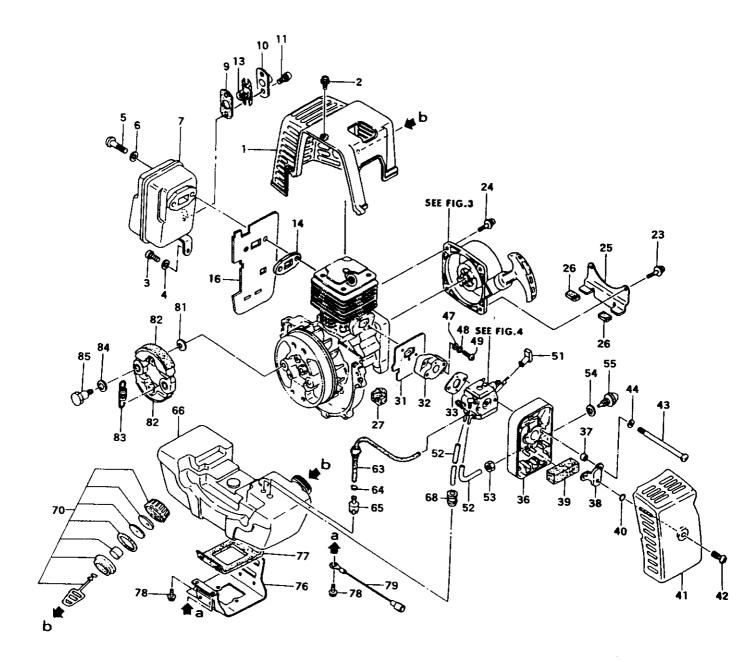
* Indicates the part is included in a kit or assembly and is not available individually. Q=Quan. used C=Interchangeability S=Stocking code: A-Fast moving B=Med. fast C=Med. move D=Slow move E=N.L.A. F=Superceded or replaced by a new part FIGURE 1 cont.

TBC-500 PARTS LISTING

REF.	PART NO.	PART DESCRIPTION	Q	С	S	SERIAL NO	REMARKS
57	992-10050-012	WASHER,S,5	3		Α		
58	992-00050-011	WASHER,SMALL,5	3		С		
59	159-20505-800	IGNITOR	1		С		
60	990-11050-141	SCREW,5X14	2		D		
61	992-10050-012	WASHER,S,5	2		Α		
62	992-01050-011	WASHER,5	2		Α		
63	198-05015-800	CLAMP,CORD	1		D		
66	112-04230-20	CASE,FAN	1		D		
67	994-14060-202	SCREW,6X20S	4		D		
68	203-0604A-202	GROMMET	1		С		
69	203-06000-200	GROMMET, PRIMARY CORD	1		C		

* Indicates the part is included in a kit or assembly and is not availiable individually. Q=Quan. used C=Interchangeability S=Stocking code: A-Fast moving B=Med. fast C=Med. move D=Slow move E=N.L.A. F=Superceded or replaced by a new part

FIG.2 ENGINE COMPONENTS



•

TBC-500 PARTS LISTING

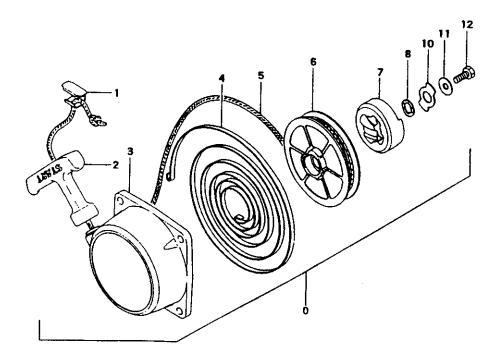
REF.		PART DESCRIPTION			C	SERIAL NO.	DEMADIZO
1	PART NO. 738-04220-20	PROTECTOR, MUFFLER	1		C C	SERIAL NU.	REMARKS
2	994-15050-122	SCREW,5X12/PS					
3	990-11050-121	SCREW,5X12/F3					
4	992-01050-011	WASHER,5			A		
5	990-53060-653				A		
5 6	992-01060-011	SCREW, HEX, 6X65	2		D		
0	992-01000-011	WASHER,6	2		A		
7	706-04230-80	MUFFLER			D		
, 9	751-04200-201	GASKET,MUFFLER			c		
	721-0097A-801	PIPE,TAIL	1		D		
11	994-14040-081	SCREW,4X8	2		D		
		ARRESTER, SPARK	2		c		
14	737-04230-200	GASKET,MUFFLER					
14	737-04230-200	GASKET,MOFFLER	'		שו		
16	133-04230-20	SHIELD,HEAT	4		с		
	994-15050-182	SCREW,5X18/PS	2		c		
		SCREW,PS,5X25	2		c		
		BRACKET, TANK	1		D		
		CUSHION, TANK	2		A		
	655-04200-200	CUSHION, FUEL TANK	2		c		
	000 0 1200 200				Ĭ		
31	403-04220-21	GASKET,INTAKE	1		С		
	404-04220-81	INSULATOR, CARBURETOR	1		č		
	402-11650-200	GASKET, CARBURETOR			A		
36	423-04201-200	BODY,CLEANER	1		С		
37	659-00801-200	COLLAR, TANK HOLDING METAL	2		С		
38	476-04050-200	BOARD, CHECK, BLOW OVER	1		С		
39	446-04201-200	ELEMENT, CLEANER	1		в		
40	999-67003-000	O-RING,P3	1		c	·	
41	424-04200-210	CAP,CLEANER	1	ľ	c		
		BOLT, CLEANER COVER	1		в		
	990-11050-601		2		c		
44	992-10050-012	WASHER,S,5	2		A		
47	992-00050-011	WASHER,SMALL,5	2		c		
48	992-10050-012	WASHER,S,5	2		A		
49	990-11050-241	SCREW,5X24	2		D	1	
51	495-04200-200	LEVER,CHOKE	1		A		
52	700-02504-090	PIPE,FUEL	2		D		
53	991-11100-011	NUT,10	1		c		
54	992-20100-010	WASHER,10 INNER TOOTHED	1	ĺ	D		
55	422-25030-800	PUMP,PRIMING	1		c		

* Indicates the part is included in a kit or assembly and is not availiable individually. Q=Quan. used C=Interchangeability S=Stocking code: A-Fast moving B=Med. fast C=Med. move D=Slow move E=N.L.A. F=Superceded or replaced by a new part FIGURE 2 cont.

TBC-500 PARTS LISTING

REF.	PART NO.	PART DESCRIPTION	Q	Ċ	S	SERIAL NO.	REMARKS
63	223-01251-901	PIPE,FUEL,3X5X230	1		С		
64	680-00731-201	CLIP	1		в		
65	675-01630-900	FILTER,FUEL	1		Α		
66	591-04220-200	TANK,FUEL	1		D		
68	534-32710-200	GROMMET, FUEL PIPE	1		С		
70	595-0423Q-90	CAP,TANK	1		A		
76	603-04201-200	BAND,HOLDING,TANK	1		C		
77	652-04201-200	CUSHION	1		C		
78	994-15050-162	SCREW,5X16/PS	2		c		
79	179-04201-800	CORD,STOP	1		D		
81	359-10112-203	WASHER,CLUTCH B	2		A		
82	290-04200-80	SHOE,CLUTCH	2		В		
83	342-04200-200	SPRING,CLUTCH	1		в		
84	358-10112-201	WASHER,CLUTCH	1		Α		
85	357-04201-200	BOLT,CLUTCH STEP	2		в		

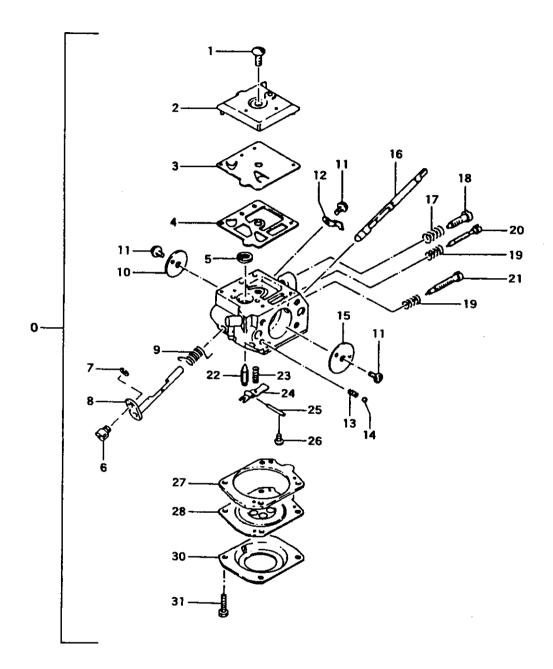
* Indicates the part is included in a kit or assembly and is not available individually. Q=Quan. used C=Interchangeability S=Stocking code: A-Fast moving B=Med. fast C=Med. move D=Slow move E=N.L.A. F=Superceded or replaced by a new part



TBC-500 PARTS LISTING

REF.	PART NO.	PART DESCRIPTION	Q	С	S	SERIAL NO	REMARKS
0	762-05015-91	STARTER, RECOIL ASSY	1		В		
1	815-06000-200	METAL, STARTER HANDLE	1		D		
2	785-04220-20	HANDLE, STARTER	1		С		
3	772-05015-800	BODY, RECOIL STARTER	1		С		
4	779-06000-200	SPRING, RECOIL	1		В		
5	783-05004-200	ROPE,STARTER,3.8X1070	1		D		
6	769-05015-200	REEL, STARTER ROPE	1		С		
7	788-05015-200	PAWL,STARTER	1		F		
8	801-05015-200	WASHER, STARTER PULLEY	1		В		
10	837-05015-200	PLATE, FRICTION	1		F		
11	822-05015-200	SHIM, STARTER PULLEY	1		F		
12	839-05015-20	BOLT,SET	1		С		

FIG.4 CARBURETOR



TBC-500 PARTS LISTING

REF.	PART NO.	PART DESCRIPTION	Q	С	s	SERIAL NO.	REMARKS
0	455-25055-900	CARBURETOR, ASS'Y	1		D		
1	514-25001-200	SCREW,SET	1		D		
2	575-25012-200	BODY,PUMP	1		D		
3	~~~	(1)(2)GASKET,PUMP	1		C		
4	~~~	(1)(2)DIAPHRAGM,PUMP	1		С		(1) Carb. Repair Kit
5	~~~	(1)SCREEN,INLET	1		С		650-25032-910
6	539-25101-200	SWIVEL	1		D		(2) Carb. Gasket/Dia. Kit
7	489-25008-200	RING,STOP	1		C		652-25032-910
8	464-25032-800	SHAFT, THROTTLE	1		D		
9	486-25032-200	SPRING,THROTTLE	1		C		
10	488-25001-200	VALVE, THROTTLE	1		C		
11	467-25003-200	SCREW,SHUTTER	3		С		
		•					
12	1	PLATE,STOP	1		D		
13	496-25032-200	SPRING,CHOKE	1		С		
14	567-25032-200	BALL,STEEL	1		С		
15	493-25032-200	VALVE,CHOKE	1		C		
	492-25032-200	SHAFT,CHOKE	1		C		
17	463-25012-200	SPRING, IDLE ADJUST	1		D		
18	462 25000 200						
	462-25006-200 623-25054-200	SCREW, IDLE ADJUST	1		D		
20	461-25032-200	SPRING, ADJUST	2		D		
20	460-25032-200	SCREW,LOW ADJUST	1		D		
21					D		
23	~~~ 477-25051-200	(1)VALVE,NEEDLE SPRING,VALVE	1		C		
20	-17-23031-200	SPAING,VALVE	1		D		
24	~~~	(1)LEVER,CONTROL			D		
25	~~~	(1)PIN,FLOAT			D		
	546-25001-200	SCREW,SET,HINGE PIN					
27		(1)(2)GASKET,DIAPHRAGM	1		c		
28		(1)(2)DIAPHRAGM,METERING			c		
		COVER, DIAPHRAGM			D		
	548-25016-200		4		D		
]		
				I.		·	

(1) (2) Indicates the part is included in a kit or assembly and is not available individually. Q=Quan. used C=Interchangeability S=Stocking code: A-Fast moving B=Med. fast C=Med. move D=Slow move E=N.L.A. F=Superceded or replaced by a new part

FIG.5 CLUTCH CASE

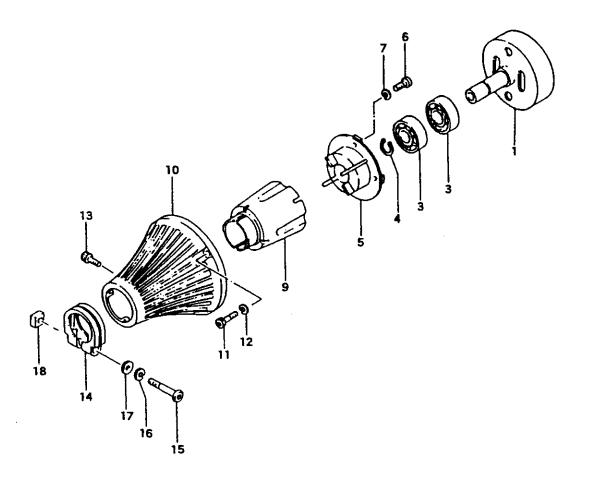
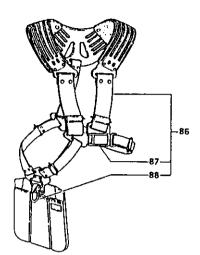


FIGURE 5

TBC-500 PARTS LISTING

REF.	PART NO.	PART DESCRIPTION	Q	С	S	SERIAL NO	REMARKS
1	289-04205-801	SHAFT,CLUTCH	1		С		
3	999-61620-202	BEARING,BALL,#6202Z	2		С		
4	993-50015-002	RING,STOP,C-15 EX	1		С		
5	347-04201-20	FLANGE,CLUTCH	1		С		
6	990-11050-161	SCREW,5X16	4		В		
7	992-10050-012	WASHER,S,5	4		Α		
9	599-04201-80	CUSHION	1		С		
10	331-04201-200	CASE,CLUTCH	1		D		
11	990-51050-123	BOLT,HEX,5X12	4		С		
12	992-10050-062	WASHER,S,5	4		D		
13	990-51050-103	BOLT,HEX.HOLE,5X10	1		С		
14	282-04201-200	HOLDER,PIPE	1		D		
15	990-53060-453	BOLT,HEX,6X45	1		С		
16	992-10060-062	WASHER,S,6	1		Α		
17	992-01060-061	WASHER,6	1		D		
18	991-91060-061	NUT,SQUARE,6	1		С		1
L							

FIG.6 HANDLE(A)



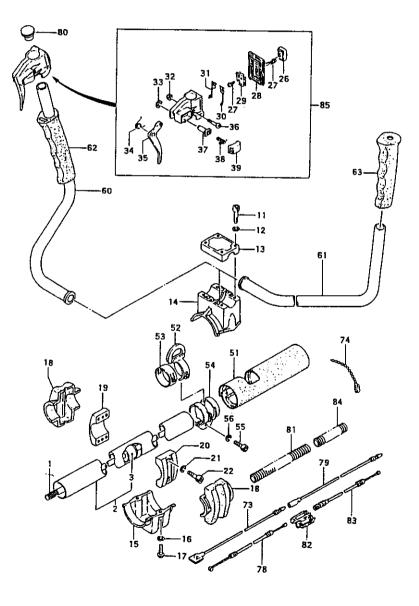


FIGURE 6 A

TBC-500 PARTS LISTING

REF.	PART NO.	PART DESCRIPTION	_			SERIAL NO.	REMARKS
1	343-37121-20	SHAFT, DRIVE	1	H	D		
2	341-37101-80	PIPE, DRIVE SHAFT	1				
3	347-37100-90	BUSHING ASS'Y	5		D		
11	990-51050-163	BOLT,HEX,5X16	4		c		
12	992-10050-062	WASHER,S,5	4		D		
13	506-37110-203	BRACKET,HANDLE,A	4		D		
10	500-57110-205	BRACKET, HANDLE, A	'		U		
14	507-37110-200	BRACKET, HANDLE B			D		
15	508-37100-200	BRACKET			D		
	992-10060-062	WASHER,S,6	2	i	A		
17	990-53060-203	BOLT,HEX,6X20	2		c		
1		CUSHION	2		D		
	449-37100-202		2		D		
1.5	49-07 100-202	LOOK, SHAFT B	'				
20	448-37100-202	LOCK SHAFT A	4		D		
1	1						
1	992-10050-062 990-51050-183	WASHER,S,5	2		D		
			2		D		
	162-37101-200 993-42030-081		1		C		
27		SCREW, TAPPING, 3X8	3		D		
20	259-37101-200	BASE, STOP SWITCH	1		С		
29	262-27101-200	SPRING, STOP SWITCH	1				
		TERMINAL,EARTH B			D		
		TERMINAL,EARTH A			C D		
•	991-86050-000		1				
	993-55060-001	RING,STOP,6	1		D		
	832-37101-200	SPRING, RETURN			D		
54	032-37101-200	SERING, RETORN	1		С		
35	880-37101-200				в		
1		SCREW,S.,5X25			- t		
		SHAFT,LOCK BUTTON			C		
- 37 - 38		SPRING,LOCK,BUTTON			D		
		BUTTON,LOCK	1		D		
59 51	336-37101-200 336-37100-800				D		
	000-07 100-000		1		С		
52	335-37100-201	BRACKET,STRAP					
		•			D		
		COLLAR, LIFTING METAL STOPPER, STRAP SUPPORT			D		
		BOLT,HEX.HOLE,5X15			D		
	990-51050-153 992-10050-062				S		
					D		
	501-33674-200	HANDLE, RIGHT	1		D		
61	502 22674 04						
	502-33674-21	HANDLE,LEFT			S		
02	503-37113-200	GRIP,HANDLE R	1		D		
[·	······································					

* Indicates the part is included in a kit or assembly and is not availiable individually. Q=Quan. used C=Interchangeability S=Stocking code: A-Fast moving B=Med. fast C=Med. move D=Slow move E=N.L.A. F=Superceded or replaced by a new part FIGURE 6 A cont.

TBC-500 PARTS LISTING

REF.	PART NO.	PART DESCRIPTION	Q	С	S	SERIAL NO.	REMARKS
63	165-33130-200	GRIP, HANDLE A	1		С		
73	178-37100-800	CORD,STOP	2		в		
74	460-33111-900	CLAMP	1		в		
78	885-37110-800	WIRE, THROTTLE	1		в		
79	178-04201-800	CORD,STOP	1		D		
80	499-37100-200	GROMMET, PIPE	1		c		
81	164-13038-01	TUBE, PROTECTION	1		C		
82	888-04030-200	CASE,CONNECTOR	1		Α		
83	885-04207-800	WIRE, THROTTLE	1		С		
84	164-13018-00	TUBE, PROTECTION	1		D		
85	870-37101-900	LEVER, THROTTLE ASS'Y	1		в	1	
86	SS-400	STRAP, SHOULDER	1		в		
87	738-37113-900	BUCKLE,SS-400,ASS'Y	1		D		
88	748-37113-800	HOOK,SS-400	1		D		
		<u> </u>					

* Indicates the part is included in a kit or assembly and is not availiable individually. Q=Quan. used C=Interchangeability S=Stocking code: A-Fast moving B=Med. fast C=Med. move D=Slow move E=N.L.A. F=Superceded or replaced by a new part

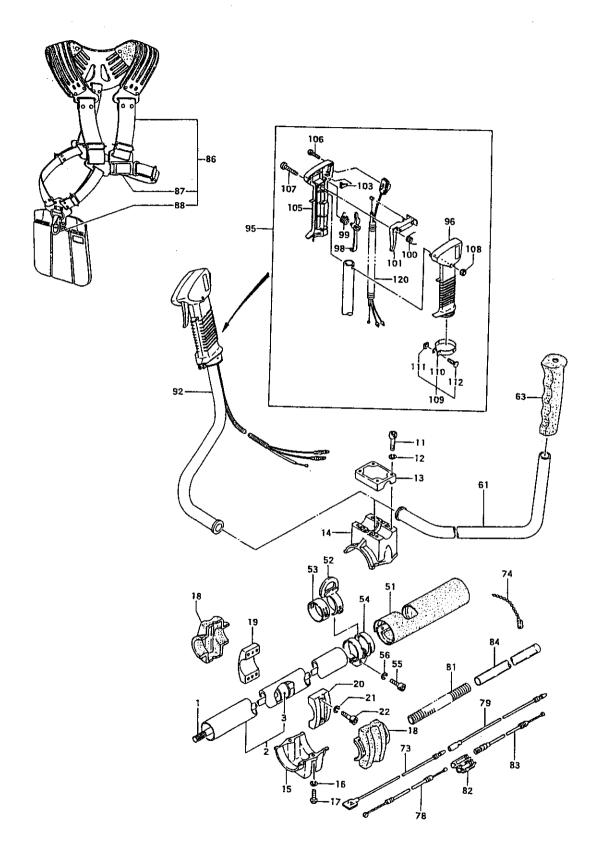


FIGURE 6 B

TBC-500 PARTS LISTING

REF.	PART NO.	PART DESCRIPTION		С		SERIAL NO.	REMARKS
1	343-37121-20	SHAFT, DRIVE	1		D		
1	341-37101-80	PIPE, DRIVE SHAFT	1		С		
		BUSHING ASS'Y	1		D		
	990-51050-163] , ,	4		С		
	992-10050-062		4		D		
13	506-37110-203	BRACKET, HANDLE, A	1		D		
		BRACKET, HANDLE B	1		D		
1	508-37100-200		1		D		
l l	992-10060-062		2		Α		
17	990-53060-203	BOLT,HEX,6X20	2		С		
	319-37100-200		2		D		
19	449-37100-202	LOCK,SHAFT B	1		D		
1							
	448-37100-202		1		D		
21	992-10050-062	, ,	2		D		
22	990-51050-183		2		D		
51	336-37100-800		1		С		
1		BRACKET,STRAP	1		D		
53	334-37101-200	COLLAR, LIFTING METAL	1		D		
	1	STOPPER, STRAP SUPPORT	1		D		
	1	BOLT,HEX.HOLE,5X15	1		С		
	992-10050-062		1		D		
	502-33674-21	HANDLE,LEFT	1		С		
	165-33130-200		1		С		
73	178-37100-800	CORD,STOP	1		В		Used on handle "A" only
_ .							
	460-33111-900		1		В		
	1	WIRE, THROTTLE	1		В		Used on handle "A" only
	178-04201-800		1		D		Used on handle "A" only
81	164-13038-01	TUBE, PROTECTION	1		С		Used on handle "A" only
1	888-04030-200	CASE,CONNECTOR	1		Α		Used on handle "A" only
83	885-04207-800	WIRE, THROTTLE	1		С		Used on handle "A" only
1	164-13018-00	TUBE, PROTECTION	1		D		Used on handle "A" only
	SS-400	STRAP, SHOULDER	1		В		
87	738-37113-900	BUCKLE,SS-400,ASS'Y			D		
88	748-37113-800	HOOK,SS-400	1		D		
	501-37155-20		1		D		
95	870-37466-90	LEVER, THROTTLE ASS'Y	1		D		
	075 07400 00						
	875-37466-20		1		D		
98	253-37466-20	LEVER,SAFETY	1		D		
	1	l					

* Indicates the part is included in a kit or assembly and is not available individually. Q=Quan. used C=Interchangeability S=Stocking code: A-Fast moving B=Med. fast C=Med. move D=Slow move E=N.L.A. F=Superceded or replaced by a new part

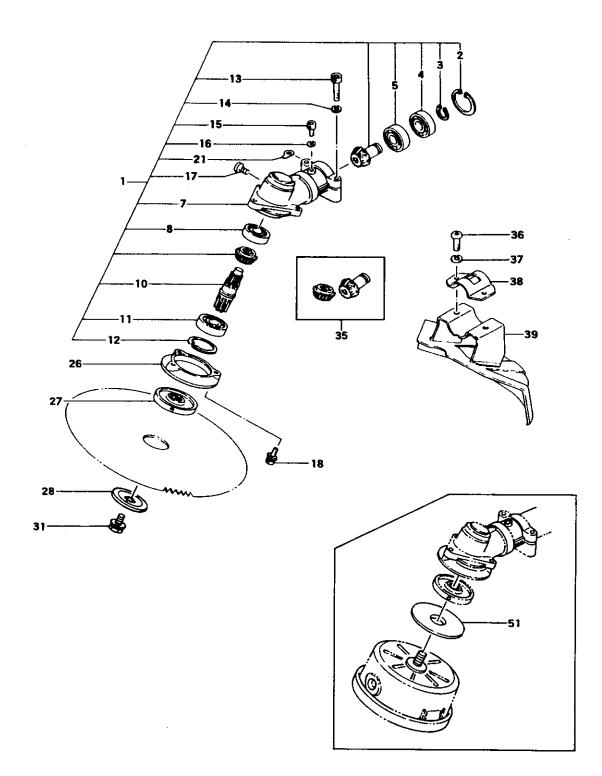
FIGURE 6 B cont.

TBC-500 PARTS LISTING

REF.	PART NO.	PART DESCRIPTION	Q	С	S	SERIAL NO	REMARKS
99	958-37411-20	SPRING,LOCK BUTTON	1		С		
100	832-37411-20	SPRING,RETURN	1		С		
101	880-37466-20	ARM,THROTTLE	1		D		
102	956-37411-20	BUTTON,LOCK	1		D		
105	884-37466-20	BODY, THROTTLE B	1		D		
106	993-42040-182	SCREW, TAPPING 4X18	1		C		
107	990-11050-354	SCREW,5X35	1		D		
108	991-01050-043	NUT,5	1		С		
109	889-37411-90	BAND ASS'Y, THROTTLE LEVER	1		D		
110	889-37411-20	BAND, THROTTLE LEVER	1		D		
111	991-91060-061	NUT,SQUARE,6	1		С		
112	994-31060-203	SCREW,6X20	1		D		
120	887-37466-80	WIRE, THROTTLE	1		С		includes stop cords and prot. tube
	[

* Indicates the part is included in a kit or assembly and is not available individually. Q=Quan. used C=Interchangeability S=Stocking code: A-Fast moving B=Med. fast C=Med. move D=Slow move E=N.L.A. F=Superceded or replaced by a new part

FIG.7 GEAR CASE

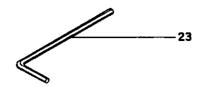


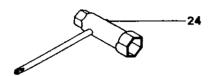
TBC-500 PARTS LISTING

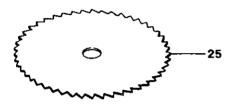
REF.	PART NO.	PART DESCRIPTION	—	·		SERIAL NO.	REMARKS
1	300-37100-91	CASE,GEAR,ASS'Y	1			~P005785	
1	300-37100-93	CASE,GEAR ASS'Y	1		D	P005786~	
2	993-51028-002	RING,STOP,IN,C-28	1		c		
3	993-50012-002	RING,STOP,C-12 EX	1		A		
4	999-61600-102	BEARING, BALL, #6001Z	1		в		
5	999-61600-100	BEARING,BALL,#6001	1		В		
7	300-37100-21	CASE,GEAR	1		C	~P005785	
7	300-37100-22	CASE,GEAR	1		D	P005786~	
8	999-61600-000	BEARING,BALL,#6000	1		С		
10	304-37100-20	SHAFT,GEAR	1		D	~P052020	
10	304-37100-21	SHAFT,GEAR	1		С	P052021~	
11	999-61620-303	BEARING,BALL,#6203D	1		С		
İ		·					
12	993-51040-002		1		С		
13		BOLT,HEX,5X25	2		В		
14	992-10050-062	WASHER,S,5	1		D		
15	990-51050-123	BOLT,HEX,5X12	1		С		
16	992-10050-062	WASHER,S,5	1		D		
17	990-14080-104	SCREW,8X10	1		Α		
18		SCREW,5X16/WS	3		D		
21	324-37110-200	=	2		D		
26	307-37100-800	COVER, PROTECTION	1			~P005785	
26	307-37100-81	COVER, PROTECTION	1			P005786~	
27	310-37100-20	HOLDER,CUTTER	1			~P005785	
27	310-37100-21	HOLDER,CUTTER	1		c	P005786~	
28	311-33386-20						
	311-33386-20		1		C		
1	301-37100-00	BOLT, FIXING, L.H.	1		C	Í	
	990-53060-153				D		
	990-53060-153 992-10060-062	BOLT,HEX,6X15	2		B		
		BRACKET, SAFETY GUARD	2		A		
		DRAUKE LOARE LY GUARD	1		С		
<u>39</u>	441-37100-80	GUARD,SAFETY					
51		SPACER			C D		
<u>,</u>			1				
					_1		

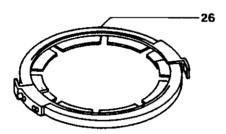
* Indicates the part is included in a kit or assembly and is not available individually. Q=Quan. used C=Interchangeability S=Stocking code: A-Fast moving B=Med. fast C=Med. move D=Slow move E=N.L.A. F=Superceded or replaced by a new part

FIG.8 TOOLS & NYLON HEAD



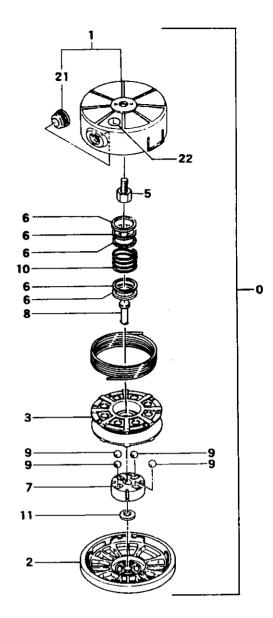


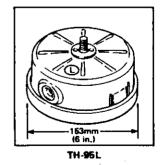














TBC-500 PARTS LISTING

REF.	PART NO.	PART DESCRIPTION	Q	С	S	SERIAL NO	REMARKS
0	783-33670-93	IR487/AUTO HEAD (L)	1		В		
1	786-33670-92	BODY,CUTTING	1		С		
2	789-33670-23	CAP,BODY	1		в		
3	787-33670-210	REEL,(L)	1		С		
5	314-33670-20	BOLT,8X1.25 LH GOLD	1		A		
6	792-33004-200	WASHER,REEL	5		Α		
7	790-33004-200	SLIDER,REEL	1		А		
8	791-33004-200	HOOK,REEL SLIDER	1		Α		
9	673-35600-20	BALL,STEEL	4		в		
10	793-33910-20	SPRING,REEL	1		Α		
11	358-02103-200	WASHER,CLUTCH A	1		Α		
21	788-33670-21	EYELET	2		С		
23	813-20000-200	WRENCH,HEX,4	1		D		
24	826-20000-200	SPANNER,BOX,17X19	1		D		
25	746108	BLADE,10X80,1R489,(PSB-180)	1		Α		
26	BP-100	PROTECTOR,BLADE,9/10"	2		Е		
27	308-33410-200	COVER, PROTECTION, B	1		D		
29	752-37100-200	BAR,LOCKING	1	ĺ	D		
35	948-39907-200	BAG,TOOL	1		D		

* Indicates the part is included in a kit or assembly and is not available individually. Q=Quan. used C=Interchangeability S=Stocking code: A-Fast moving B=Med. fast C=Med. move D=Slow move E=N.L.A. F=Superceded or replaced by a new part







TBC-500 PARTS LISTING

REF.	PART NO.	PART DESCRIPTION	Q	С	S	SERIAL NO	REMARKS
1	906-04220-20	DECAL	1		D		
4	923-37400-200	DECAL,LEVEL	1		D		
5	919-37719-20	DECAL	1		D		